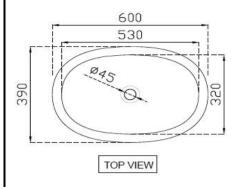
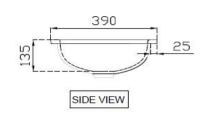
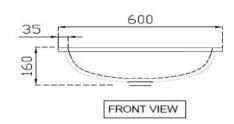
artize.com Document No. SNW/SGS/24/703











| General Information   |  |  |
|-----------------------|--|--|
| Product Code          | SGS-BLM-41703  |  |
| Brand                 | Artize   |  |
| Colour                | White  |  |
| Туре                  | Under Counter Basin  |  |
| Material              | Ceramic-FFC  |  |
| Product Specification |  |  |
| Product Dimension     | 600X390X165 mm   |  |
| Basin Inner Dimension | 530X320X135 mm   |  |
| Product Net Weight    | 7.5 kg.  |  |
| Product Gross Weight  | 9.0 kg.  |  |
| Packaging Dimension   | 610x400x170 mm   |  |
| Outlet                | Vertical   |  |
| Technical Details:    | Internal diameter of outlet hole dia. Ø45 +2/-1 mm                                       |  |
|                       | Horizontal distance between the Bowl edge and the center line waste outlet hole ≤ 195 mm |  |
| Product Features      | Oval Shape, Deep Bowl Area,<br>Anti-germ glaze with Victorian look and Elegant Design.   |  |
| ACCESSORIES INCLUDED  |  |  |
| <b>-</b>              |  |  |

| Template     | Installation Template |
|--------------|-----------------------|
| Fixing Clamp | ZPS-MST-FB06          |
|              |                       |

## CARE AND CLEANING GUIDELINES

- ¬ Vitreous china sanitary ware products are fragile in nature and need to be handled with care (to avoid personal injury) at all times during its storage, handling, installation and use thereafter.
- $\neg$  The product is heavy and it is recommended that two persons hold it while it is being fixed.
- ¬ Carefully inspect the new product for damage before installation.
- $\neg$  Risk of product damage. Over tightening may cause breakage or chipping of vitreous china.
- $\neg$  Risk of external leakage. Do not lift or rock the bowl after placement.
- $\neg$  Always test your cleaning solution on an inconspicuous area on the product before applying it to the entire surface.
- $\neg$  Do not allow cleaners to sit or soak on the product.
- $\neg$  Use a soft, dampened sponge or cloth to clean. Never use abrasive material like a bristle brush or scouring pad.
- ¬ Wipe surfaces clean and rinse completely with water immediately after applying cleaners.
- ¬ Clean Chrome, stainless steel surfaces once a week. Do not use cleaners containing chloride on chrome, stainless steel. If used, rinse the surface immediately to prevent corrosion.
- $\neg$  Wherever chrome plating is used on the products, use only warm water to clean and then dry with a soft cloth.

## QUALITY MANAGEMENT SYSTEM - ISO 9001



DISCLAIMER: Our every effort has been made to ensure factual accuracy, the information presented subject to changes due to requirements in different sites, markets and/ or countries. All dimensions are in mm (Tolerance ± 5 MM). Jaquar reserves the right to make the necessary amendments at any time without prior notice.
# For Installation Refer Actual Product